

ESW 7570

30" Handless Warming Drawer - ContourLine

Features:

- Keep food or plates and cups warm
- Fits 12 place settings
- Non-Slip Liner
- Control Panel with sensor controls

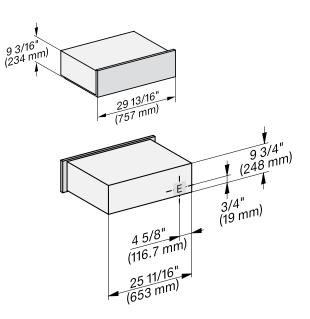


MATERIAL

11794790

SPECIFICATIONS	
Overall Unit Dimensions	29 ¹³ / ₁₆ " (757 mm) W x 9³/ ₄ " (248 mm) H x 21³/ ₄ " (542 mm) D
Niche	
Cabinet Niche Opening with Combination Appliance	21 ¹ / ₂ " (724 mm) W x Combination Appliance Opening Height + 9 ³ / ₄ " (248 mm) H x 24" (610 mm) D
Electrical	
Electrical Requirements	120V, 60Hz, 15 Amps
Power Cord	NEMA 5-15 plug, 5 ft (1.52 m)
Shipping	
Shipping Weight	70.5 lbs (32 kg)
Shipping Dimensions	28³/₅" (745 mm) W x 14º/₁₅" (370 mm) H x 33⁵/₁₅" (845 mm) D

PRODUCT DIMENSIONS

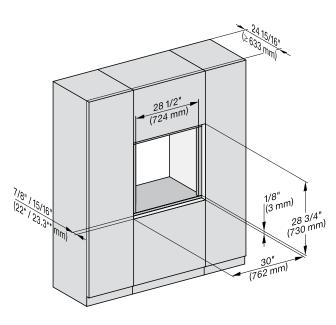


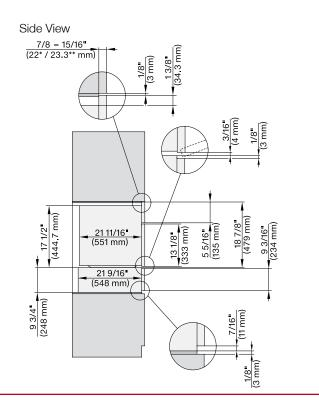
E = Electrical connection

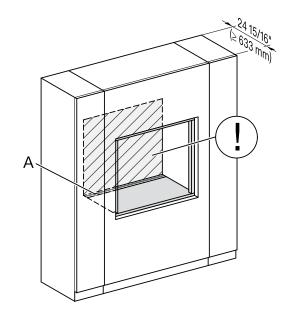


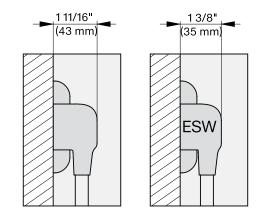
FLUSH CUTOUT DIMENSIONS







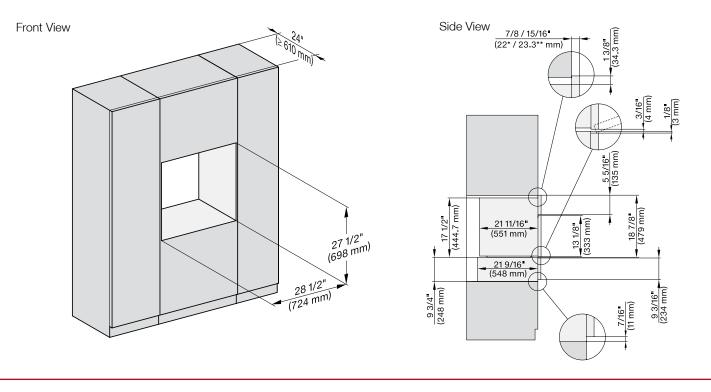


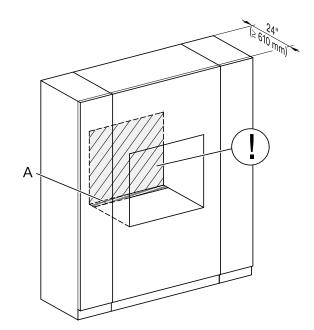


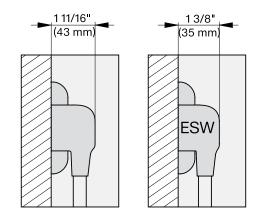
- A Cut-out (4" x 28" [100 mm x 720 mm]) in the bottom of the cabinet for the power cord and Ventilation
- I)- Electrical and water supplies are recommended to be placed in adjacent cabinetry.
 Additional cabinet depth is required when placing the electrical and water supplies behind the appliance.



PROUD CUTOUT DIMENSIONS







- A Cut-out (4" x 28" [100 mm x 720 mm]) in the bottom of the cabinet for the power cord and Ventilation
- I)- Electrical and water supplies are recommended to be placed in adjacent cabinetry.
 Additional cabinet depth is required when placing the electrical and water supplies behind the appliance.