

DGC 7785 XXL

30" Combi-Steam Oven, Plumbed - ContourLine

Features:

- Combi-Steam Ovens: Steam ovens with full fledged oven function
- XXL Cooking Compartment Large enough to cook complete menus for up to 10 people
- DirectWater Plus water and drain plumbed in
- M-Touch Display with Motion React Simple to use touch controls that react when approached
- Roast Probe Precise temperature control of food
- Mix & Match use your Miele@home app or the WiFi enabled appliance to create recipes for full meals

Included:

- 1 Universal Tray with Perfect Clean
- 1 Wire rack with Perfect Clean
- 1 pair FlexiClip runners with Perfect Clean
- 2 perforated stainless steel containers
- 1 solid stainless steel container

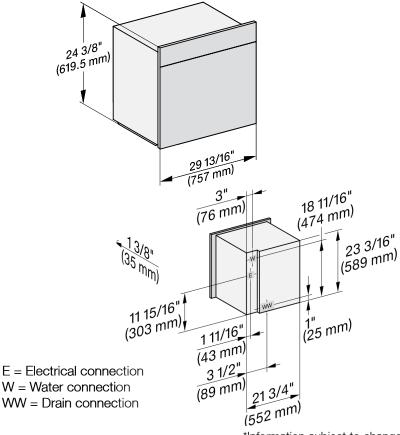


11875810

-	Secrete Lit Parel	Tous	Notion Light	
•				
		Miele		

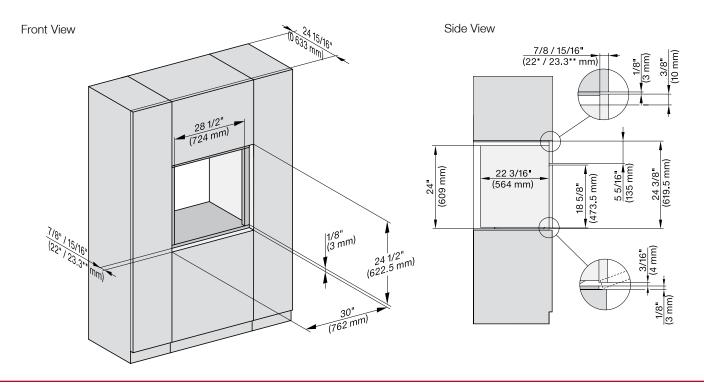
SPECIFICATIONS			
Overall Unit Dimensions	29 ¹³ / ₁₆ " (757 mm) W x 24 ³ / ₈ " (619.5 mm) H x 23 ¹ / ₈ " (587 mm) D		
Niche			
Minimum Cabinet Niche Opening	28 ¹ / ₂ " (724 mm) W x 24" (610 mm) H x 24" (610 mm) D		
Plumbing			
Water Supply Requirements	 Cold water connection Male 1/4" compression fitting Water pressure range 14.5 psi (1 bar) and 87 psi (6 bar) 		
Water Connection Line (Supplied)	Length: 6' 6" (2 m) Female 1/4" compression.		
Drain Hose (Supplied)	Length: 9' 10" (3 m) 7/8" (22 mm) internal diameter		
Electrical			
Electrical Requirements	208V/240V, 60Hz, 20 Amps		
Power Cord	NEMA 6-20 plug, 6' 6" (2 m)		
Shipping			
Shipping Weight	159 lbs (72 kg)		
Shipping Dimensions	28 ⁵ / ₈ " (726 mm) W x 29 ¹ / ₄ " (743 mm) H x 32 ¹ / ₂ " (825 mm) D		

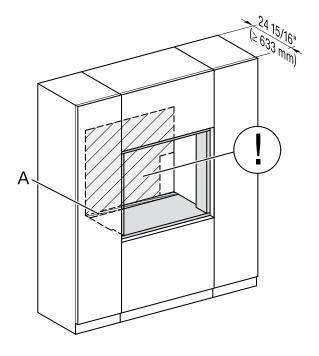
PRODUCT DIMENSIONS

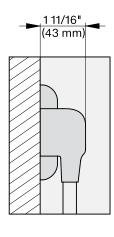


Miele

FLUSH CUTOUT DIMENSIONS





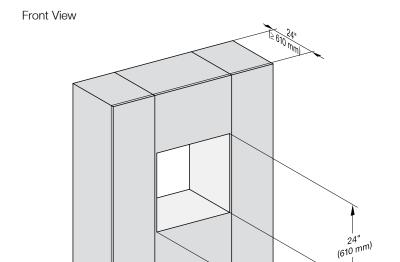


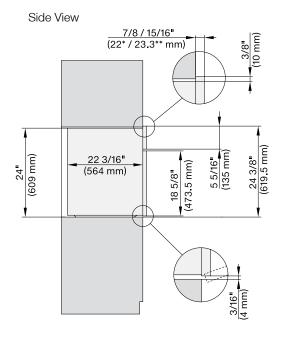
- A Cut-out (4" x 28" [100 mm x 720 mm]) in the bottom of the cabinet for the power cord and Ventilation
- ①- Electrical and water supplies are recommended to be placed in adjacent cabinetry.

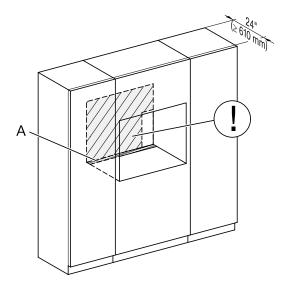
 Additional cabinet depth is required when placing the electrical and water supplies behind the appliance.

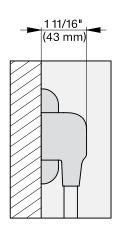
Miele

PROUD CUTOUT DIMENSIONS









- A Cut-out (4" x 28" [100 mm x 720 mm]) in the bottom of the cabinet for the power cord and Ventilation
- ①- Electrical and water supplies are recommended to be placed in adjacent cabinetry.

 Additional cabinet depth is required when placing the electrical and water supplies behind the appliance.